Iraq Stock Exchange Bulletin No (232)



ISX Trading Indices of Wednesday 18/12/2024

Traded Volume and OTC	16,627,730,915
-----------------------	----------------

Traded Value and OTC	14,788,761,274
----------------------	----------------

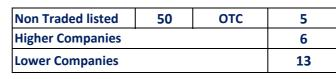
Traders	1029
----------------	------

ISX Index 60	1053.73
Previous ISX Index60	1059.47
Change %	-0.54
Change	-5.74

1153.32
1154.25
-0.08
-0.93

	Value and Volume	
20000		16627
15000		14788
10000 E	8499	
Σ̄ 5000	4934	
3000	1509 1127 1847 1568 1550 1031 884	
0	Wed 11/12 Thu 12/12 Sun 15/12 Mon 16/12 Tue 17/12	Wed 18/12

Listed Companies	104	ОТС	6
Traded Listed Companies	39	ОТС	1
AGM Companies		8	
Suspended Companies		7	







For special orders

Ahli United Company executed a reciprocal order on the shares of the Iraqi Commercial Tadamon Bank Company, numbering (14,548,695,642) shares, with a value of (13,239,313,034) dinars during the additional session time (after one o'clock in the afternoon) in accordance with the procedures for implementing large transactions.

ISX top ganing and losing companies



Wednesday 18/12/2024

Gainers

Company Name	Closing Price	Change (%)	Traded Volume
Babil Animal&vegetable Product	20.500	4.86	5,000
Gulf Insurance	0.500	4.17	250,000
Babylon Hotel	101.000	0.99	9,900
Bank of Baghdad	4.220	0.48	35,357,199
Iraqi for Seed Production	8.440	0.48	7,112,603

Losers

Company Name	Closing Price	Change (%)	Traded Volume
Gulf Commercial Bank	0.440	-4.35	1,650,565,421
Modern Construction Materials	0.670	-4.29	30,000
Iraqi Islamic Bank	1.470	-2.65	32,154,228
Iraqi Carton Manufacturies	1.850	-2.63	711,680
Al-Mansour Pharmaceuticals Inc	2.420	-2.02	8,092,523

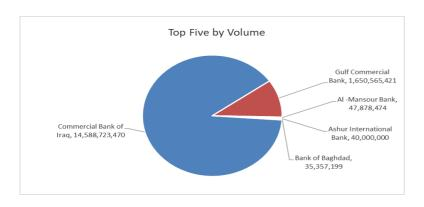
The most active companies in term of traded volume and value

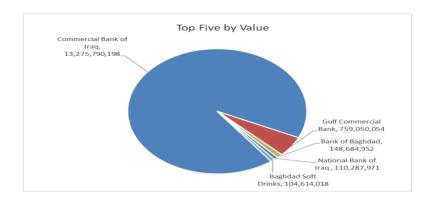
Traded Volume

Company Name	Closing Price	Change (%)	Traded Volume
Commercial Bank of Iraq	0.910	-1.09	14,588,723,470
Gulf Commercial Bank	0.440	-4.35	1,650,565,421
Al -Mansour Bank	1.970	-0.51	47,878,474
Ashur International Bank	0.290	0.00	40,000,000
Bank of Baghdad	4.220	0.48	35,357,199

Traded Value

Company Name	Closing	Change	Traded Value
company name	Price	(%)	Traded Falae
Commercial Bank of Iraq	0.910	-1.09	13,275,790,198
Gulf Commercial Bank	0.440	-4.35	759,050,054
Bank of Baghdad	4.220	0.48	148,684,952
National Bank of Iraq	3.670	-1.61	110,287,971
Baghdad Soft Drinks	4.150	-0.72	104,614,018





Regular Market Bulletin No (232)

	4
i	يق العراق للأوراق السالية 1860-1908 (1808)

Company Name					U				•	•			سيخ المراق فلاوراق المناقية ************************************
Ashur International Bank BASH 0.290 0.290 0.290 0.290 0.290 0.290 0.290 0.290 0.00 14 40,000,000 11,600,000 Bank of Barph ded Babo 8 4.200 4.210 4.200 4.210 4.180 4.220 4.220 4.200 4.20 4.83 4.83 5.35,199 148,684,952 Commercial Bank of Iraq BCOI 0.920 0.920 0.930 0.910 0.920 0.910 0.920 1.09 41 14,588,723,470 13,275,790,198 Commercial Bank of Iraq BCOI 0.920 0.250	Company Name	Code		_			Average	_	closing			Traded Volume	Traded Value
Bank of Baghdad							Banks Sect	tor					
Commercial Bank of Iraq BCOI 0.920 0.920 0.920 0.910 0.920 0.910 0.920 0.920 1.09 41 14,588,723,470 13,275,790,188	Ashur International Bank	BASH	0.290	0.290	0.290	0.290	0.290	0.290	0.290	0.00	14	40,000,000	11,600,000
Economy Bank	Bank of Baghdad	BBOB	4.200	4.230	4.200	4.210	4.180	4.220	4.200	0.48	48	35,357,199	148,684,952
Sulf Commercial Bank BGUC 0.500 0.500 0.420 0.460 0.420 0.440 0.460 4.435 450 1,650,565,421 759,050,054 Traje istamic Bank BIIB 1.510 1.510 1.470 1.480 1.510 1.470	Commercial Bank of Iraq	BCOI	0.920	0.920	0.910	0.910	0.920	0.910	0.920	-1.09	41	14,588,723,470	13,275,790,198
Iragi Islamic Bank BIIB 1.510 1.510 1.470 1.480 1.510 1.470 1.510 1.470 1.510 2.265 45 32,154,228 47,555,354 Middle East Bank BIIME 0.080 0.090 0.0000 0.0000 0.0000 0.0000 0.0000 0	Economy Bank	BEFI	0.250	0.250	0.250	0.250	0.250	0.250	0.250	0.00	12	8,951,430	2,237,858
Middle East Bank	Gulf Commercial Bank	BGUC	0.500	0.500	0.420	0.460	0.420	0.440	0.460	-4.35	450	1,650,565,421	759,050,054
Murpistal International Bank BKUI 0.900 0.000 0.900 0.000	Iraqi Islamic Bank	BIIB	1.510	1.510	1.470	1.480	1.510	1.470	1.510	-2.65	45	32,154,228	47,555,354
Mosul Bank For Investment BMFI 0.160 0.160 0.160 0.160 0.160 0.160 0.160 0.160 0.00 5 16,005,000 2,560,800 2,560,800 2,404 2,407,994 2,417,594 3,417	Middle East Bank	BIME	0.080	0.080	0.080	0.080	0.080	0.080	0.080	0.00	4	10,000,000	800,000
Al-Mansour Bank BANNS 1.970 1.980 1.990 1.970 1.970 1.970 1.980 0.51 37 47,878,474 99,147,594 National Bank of Iraq BNOI 3.730 3.730 3.730 3.730 3.700 3.670 3.700 3.670 3.700 1.61 44 2.99,139.07 110.287,971 Sumer Commerical Bank BSUC 0.090 0.090 0.090 0.090 0.090 0.090 0.090 0.000 4 21,861,947 1,967,575 National Bank BSUC 0.090 1.000 1.000 0.990 1.000	Kurdistan International Bank	BKUI	0.900	0.900	0.900	0.900	0.900	0.900	0.900	0.00	2	200,000	180,000
National Bank of Iraq BNOI 3.730 3.730 3.670 3.690 3.090 3.090 3.670 3.730 3.10 4 4 29,913,907 110,287,971 110	Mosul Bank For Investment	BMFI	0.160	0.160	0.160	0.160	0.160	0.160	0.160	0.00	5	16,005,000	2,560,800
Sumer Commerical Bank BSUC 0.090 0.090 0.090 0.090 0.090 0.090 0.090 0.000 4 21,861,947 1,967,575	Al -Mansour Bank	BMNS	1.970	1.980	1.960	1.970	1.970	1.970	1.980	-0.51	37	47,878,474	94,147,594
AlTaif Islamic Bank BTIB 0.990 1.000 0.990 1.000 0.990 1.000 0.00 4 1.025,000 1.024,698 Total Of Banks Sector Total Of Banks Sector	National Bank of Iraq	BNOI	3.730	3.730	3.670	3.690	3.700	3.670	3.730	-1.61	44	29,913,907	110,287,971
Total Of Banks Sector Telecommunication TASC 12.200 12.200 12.200 12.170 12.190 12.200 12.200 12.200 0.00 21 2.549,843 31,085,899	Sumer Commerical Bank	BSUC	0.090	0.090	0.090	0.090	0.090	0.090	0.090	0.00	4	21,861,947	1,967,575
Total Of Banks Sector Telecommunication TASC 12.200 12.200 12.200 12.170 12.190 12.200 12.200 12.200 0.00 21 2.549,843 31,085,899	AlTaif Islamic Bank	BTIB	0.990	1.000	0.990	1.000	0.990	1.000	1.000	0.00	4	1,025,000	1,024,698
Asia Cell Telecommunication TASC 12.200 12.200 12.170 12.190 12.200 12.200 12.200 0.00 21 2,549,843 31,085,899	Total Of Banks Sector		•				•	•			710		
Al-Khatem Telecoms TZN 2.400 2.400 2.400 2.400 2.400 2.400 2.400 2.400 0.00 5 258,212 619,709		•				Teleco	mmunicati	on Sector			-	 	
Al-Khatem Telecoms TZN 2.400 2.400 2.400 2.400 2.400 2.400 2.400 0.00 5 258,212 619,709	Asia Cell Telecommunication	TASC	12.200	12.200	12.170	12.190	12.200	12.200	12.200	0.00	21	2,549,843	31,085,899
Insurance NGIR 0.500 0.500 0.500 0.500 0.480 0.500 0.480 4.17 1 250,000 125,000	Al-Khatem Telecoms	TZNI	2.400		2.400	2.400	2.400	2.400	2.400	0.00	5		619,709
Insurance NGIR 0.500 0.500 0.500 0.500 0.480 0.500 0.480 4.17 1 250,000 125,000	Total Of Telecommunication S						l.	•			26	2,808,055	31,705,608
Total Of Insurance Sector						Ir	surance Se	ector					
Total Of Insurance Sector	Gulf Insurance	NGIR	0.500	0.500	0.500	0.500	0.480	0.500	0.480	4.17	1	250,000	125,000
Kharkh Tour Amuzement City SKTA 3.800 4.800 3.800 3.830 3.950 4.300 3.990 7.77 11 5,560,000 21,307,281							l.	•			1		125,000
Mamoura Realestate SMRI 5.500 5.500 5.500 5.500 5.500 5.500 5.620 5.500 5.600 -1.79 5 1,539,363 8,466,497						9	Services Se	ctor			L. L.	,	,
Mamoura Realestate SMRI 5.500 5.500 5.500 5.500 5.500 5.500 5.500 5.620 5.500 5.600 -1.79 5 1,539,363 8,466,497	Kharkh Tour Amuzement City	SKTA	3.800	4.800	3.800	3.830	3.950	4.300	3.990	7.77	11	5,560,000	21,307,281
Total Of Services Sector	Mamoura Realestate	SMRI	5.500	5.500	5.500	5.500	5.620	5.500		-1.79	5	1,539,363	8,466,497
Industry Sector S													
Iraqi Carton Manufacturies IICM 1.900 1.900 1.850 1.860 1.900 1.850 1.900 -2.63 9 711,680 1,322,938 Al-Kindi of Veterinary Vaccines IKLV 3.000 3.010 3.000 3.000 3.000 3.000 3.000 3.000 5 2,750,000 8,253,000 Al-Mansour Pharmaceuticals IMAP 2.470 2.470 2.410 2.430 2.470 2.420 2.470 -2.02 10 8,092,523 19,671,567 Total Of Industry Sector 89 36,747,524 133,861,523 Hotels Sector		L				I	ndustry Se	ctor				, ,	, ,
Iraqi Carton Manufacturies IICM 1.900 1.900 1.850 1.860 1.900 1.850 1.900 3.000	Baghdad Soft Drinks	IBSD	4.180	4.180	4.130	4.150	4.190	4.150	4.180	-0.72	65	25,193,321	104,614,018
Al-Kindi of Veterinary Vaccines KLV 3.000 3.010 3.000 3.000 3.000 3.000 3.000 3.000 0.00 5 2,750,000 8,253,000 Al-Mansour Pharmaceuticals IMAP 2.470 2.470 2.410 2.430 2.470 2.420 2.470 -2.02 10 8,092,523 19,671,567 Total Of Industry Sector		IICM	1.900	1.900	1.850	1.860	1.900	1.850	1.900	-2.63	9		
Total Of Industry Sector		IKLV								0.00	5		
Total Of Industry Sector	Al-Mansour Pharmaceuticals I	IMAP	2.470	2.470	2.410	2.430	2.470		2.470	-2.02	10	8,092,523	19,671,567
Hotels Sector Hotels Secto			I.	l .			ı	1					
Babylon Hotel HBAY 101.000 101.000 100.000 100.710 100.010 101.000 100.010 0.99 7 9,900 997,000 Ishtar Hotel HISH 10.200 10.200 10.100 10.200 10.100 10.200 -0.98 12 1,575,000 15,940,000 Al-Mansour Hotel HMAN 41.000 41.000 41.000 41.000 41.000 41.000 40.000 41.000 40.000 41.000 40.000 40.000 41.000 40.000 <t< td=""><td>•</td><td>L</td><td></td><td></td><td></td><td></td><td>Hotels Sec</td><td>tor</td><td></td><td></td><td></td><td>, ,</td><td>, ,</td></t<>	•	L					Hotels Sec	tor				, ,	, ,
Babylon Hotel HBAY 101.000 101.000 100.000 100.010 101.000 100.010 0.99 7 9,900 997,000 Ishtar Hotel HISH 10.200 10.200 10.100 10.200 10.100 10.200 -0.98 12 1,575,000 15,940,000 Al-Mansour Hotel HMAN 41.000 41.000 41.000 41.000 41.000 0.00 1 63,000 2,583,000 National for Tourist Investmen HNTI 10.100 10.250 10.180 10.250 10.250 10.250 10.250 10.250 3 380,000 3,870,000 Total Of Hotels Sector Agriculture Sector 27 2,278,416 26,145,676 Babil Animal&vegetable Produ ABAP 20.500 20.500 20.500 19.550 20.500 4.86 1 5,000 102,500 Iraqi for Seed Production AISP 8.500 8.500 8.350 8.440 8.450 8.440 0.48 58 7,112,603 <t< td=""><td>Baghdad Hotel</td><td>HBAG</td><td>11.000</td><td>11.000</td><td>11.000</td><td>11.000</td><td>11.000</td><td>11.000</td><td>11.000</td><td>0.00</td><td>4</td><td>250.516</td><td>2.755.676</td></t<>	Baghdad Hotel	HBAG	11.000	11.000	11.000	11.000	11.000	11.000	11.000	0.00	4	250.516	2.755.676
Ishtar Hotel		HBAY											
Al-Mansour Hotel HMAN 41.000 41.000 41.000 41.000 41.000 41.000 41.000 0.00 1 63,000 2,583,000 National for Tourist Investmen HNTI 10.100 10.250 10.100 10.180 10.250 10.250 10.250 0.00 3 380,000 3,870,000 Total Of Hotels Sector 27 2,278,416 26,145,676 Agriculture Sector Babil Animal&vegetable Produ ABAP 20.500 20.500 20.500 20.500 19.550 20.500 19.550 4.86 1 5,000 102,500 Iraqi for Seed Production AISP 8.500 8.500 8.350 8.440 8.450 8.440 8.400 0.48 58 7,112,603 60,062,646	•										12		
National for Tourist Investmen HNTI 10.100 10.250 10.100 10.180 10.250 10.250 10.250 0.00 3 380,000 3,870,000 Total Of Hotels Sector 27 2,278,416 26,145,676 **Babil Animal & vegetable Production AISP 8.500 8.500 8.500 8.350 8.440 8.450 8.440 8.440 0.48 58 7,112,603 60,062,646													
Total Of Hotels Sector 27 2,278,416 26,145,676 Agriculture Sector Babil Animal&vegetable Produ ABAP 20.500 20.500 20.500 20.500 19.550 20.500 19.550 4.86 1 5,000 102,500 Iraqi for Seed Production AISP 8.500 8.500 8.350 8.440 8.450 8.440 8.400 0.48 58 7,112,603 60,062,646												•	
Agriculture Sector Babil Animal&vegetable Produ ABAP 20.500 20.500 20.500 19.550 4.86 1 5,000 102,500 Iraqi for Seed Production AISP 8.500 8.500 8.350 8.440 8.450 8.440 8.400 0.48 58 7,112,603 60,062,646													
Babil Animal&vegetable Produ ABAP 20.500 20.500 20.500 19.550 20.500 19.550 4.86 1 5,000 102,500 Iraqi for Seed Production AISP 8.500 8.500 8.350 8.440 8.450 8.440 8.400 0.48 58 7,112,603 60,062,646						As	riculture S	ector			-	, -,	-,,
Iraqi for Seed Production AISP 8.500 8.500 8.350 8.440 8.450 8.440 8.400 0.48 58 7,112,603 60,062,646	Babil Animal&vegetable Produ	ABAP	20.500	20.500	20.500				19.550	4.86	1	5.000	102.500
											_	,	•
	Total Of Agriculture Sector				2.200						59	7,117,603	60,165,146
Total Of Regular 928 16,538,937,037 14,737,663,783													

Second Platform Market Bulletin No (231)

Company Name	Code	opening Price	highest price	lowest price	Average price	Prev Average price	Closing Price	prev closing price	change (%)	No.of Trades	Traded Volume	Traded Value
Banks Sector												
International Islamic Bank	BINT	0.290	0.290	0.290	0.290	0.290	0.290	0.290	0.00	1	5,000	1,450
Al Attaa Islamic Bank	BLAD	0.100	0.100	0.100	0.100	0.100	0.100	0.100	0.00	2	352,911	35,291
Credit Bank	BROI	0.850	0.860	0.840	0.850	0.860	0.840	0.850	-1.18	10	6,297,808	5,349,953
Total Of Banks Sector										13	6,655,719	5,386,694
					I	ndustry Se	ctor					
Fallujah for construction Mate	IFCM	3.300	3.300	3.300	3.300	3.300	3.300	3.300	0.00	1	75,000	247,500
National Furniture Industries	IHFI	1.450	1.450	1.450	1.450	1.450	1.450	1.450	0.00	4	3,250,000	4,712,500
Total Of Industry Sector		•	-	•	•	•	•	•	•	5	3,325,000	4,960,000
Total of Non Regular										18	9,980,719	10,346,694

Undisclosed Platform Companies Bulletin (232)

Company Name	Code	opening Price	highest price	lowest price	Average price	Prev Average price	Closing Price	prev closing price	change (%)	No.of Trades	Traded Volume	Traded Value
Banks Sector												
United Bank	BUND	0.050	0.050	0.050	0.050	0.050	0.050	0.050	0.00	6	10,485,047	524,252
Total Of Banks Sector							6	10,485,047	524,252			
Industry Sector												
ELectronic Industries	IELI	1.800	1.800	1.780	1.790	1.800	1.800	1.800	0.00	4	1,600,342	2,860,609
Al-Hilal Industries	IHLI	2.150	2.150	2.150	2.150	2.150	2.150	2.150	0.00	1	50,000	107,500
Modern Construction Material	IMCM	0.670	0.670	0.670	0.670	0.700	0.670	0.700	-4.29	1	30,000	20,100
The Light Industries	ITLI	1.160	1.230	1.160	1.180	1.180	1.180	1.190	-0.84	57	20,855,000	24,566,950
Total Of Industry Sector										63	22,535,342	27,555,159
Total of Undisclosed										69	33,020,389	28,079,411
Grand Total										1,015	16,581,938,145	14,776,089,888

Iraq Stock Exchange not trading	companies o	f Wednesday 18/1	12/2024
Company Names	Code	Previous Average Price	Closing Price
Bai	nking Sector	•	
Union Bank of Iraq	BUOI	0.200	0.200
Cihan Bank for Islamic	BCIH	2.030	2.030
Elaf Islamic Bank	BELF	0.460	0.460
National Islamic Bank	BNAI	0.570	0.570
Asia Al-Iraq Islamic Bank	BAIB	0.900	0.900
Insu	rance Sector		
Al-Ameen for Insurance	NAME	0.660	0.800
Dar Al-Salam for Insurance	NDSA	0.700	0.700
Ser	vices Sector	1	
Al-Mosul for funfairs	SMOF	7.000	7.000
Rehab Karbala company	HKAR	0.950	0.950
AL-Nukhba for Construction	SNUC	0.820	0.820
	ustry Sector		
Iraqi Date Processing and Marketing	IIDP	3.980	3.980
Iraqi For Tufted Carpets	IITC	17.600	17.600
Al -Khazer Construction Materials	IKHC	2.200	2.200
Ready Made Clothes	IRMC	3.650	3.650
Iraqi Engineering Works	IIEW	8.260	9.000
Metallic Industries and Bicycles	IMIB	2.400	2.400
Modern Sewing	IMOS	8.740	9.100
	otels Sector	8.740	3.100
Al-Sadeer Hotel	HSAD	27.000	27.000
Tourist Village of Mosul dam	HTVM	8.500	8.500
	culture Sector	0.500	0.500
Iraqi Products Marketing Meat	AIPM	6.000	6.000
Al-Ahlyia for Agricultural Production	AAHP	1.180	1.180
Iraqi Agricultural Products	AIRP	18.750	18.750
Tradi Agriculturur Founces	Aim	10.750	10.750
Company Names	Code	Previous Average Price	Closing Price
Bai	nking Sector		
Trans Iraq Bank for Investment	BTRI	0.920	0.920
Trust International IslamIc Bank	BTRU	0.750	0.750
Al Anssari Islamic Bank	BANS	1.000	1.000
International Development Bank	BIDB	1.000	1.000
Al Janoob Islamic Bank Investment	BJAB	0.940	0.940
AL- Mashreq al-Arabi Islamic Bank	BAMS	0.940	0.940
AL- Mal Islamic Bank	BMAL		
Arab Islamic Bank	BAAI	1.000	1.000
Ameen al-Iraq Bank For islamic bank	BAME	1.000	1.000
World Islamic Bank	BWOR	1.000	1.000
Al-Qurtas Islamic Bank	BQUR	1.000	1.000
Al- Qabidh Islamic Bank	BQAB	0.240	0.240
Region Trade Bank	BRTB	1.000	1.000
Al Mustashar Bank	BMUI	1.000	1.000
Iraq Noor Islamic Bank	BINI	0.700	0.700
nag reor islamic bank	5	0.700	0.700

Code	Previous Average Price	Closing Price
ance Sector		
NAHF	0.800	0.800
NHAM	0.760	0.760
ment Sector		
VWIF	0.370	0.370
VAMF	1.000	1.000
ices Sector		
SAEI	2.550	2.550
SIBD	1.000	1.000
Iture Sector		
AREB		
Code	Previous Average Price	Closing Price
ment Sector		
VBAT	0.390	0.390
ices Sector		
SIGT	0.800	0.800
SBAG	0.610	0.610
JUAG	0.610	0.610
Iture Sector	0.010	0.610
	0.570	0.570
Iture Sector		
Iture Sector		
Iture Sector AMAP els Sector	0.570	0.570
	Ance Sector NAHF NHAM ment Sector VWIF VAMF ices Sector SAEI SIBD Iture Sector AREB Code ment Sector VBAT ices Sector SIGT	NAHF 0.800 NHAM 0.760 Ment Sector VWIF 0.370 VAMF 1.000 Iture Sector AREB

Iraq Stock Exchange Non Iraqis' Bulletin Wednesday Dec 18 2024 Regular Market



Non Iraqi Trading of Regular Market (Buy)

Company Names	Code	No.of trades	Traded Shares	Trading Volume				
Banks Sector								
Commercial Bank of Iraq	BCOI	2	14,550,090,635	13,240,582,478				
Bank Of Baghdad	BBOB	1	604,490	2,538,858				
National Bank Of Iraq	BNOI	1	686,186	2,538,888				
Al-Mansour Bank	BMNS	4	730,714	1,435,507				
Total Bank sector		8	14,552,112,025	13,247,095,731				
		Industry Sector						
Al-Mansour Pharmaceuticals Indu	IMAP	1	513,945	1,269,444				
Total Industry sector		1	513,945	1,269,444				
	Tele	ecommunication Secto	or					
Asia cell	TASC	2	208,106	2,538,893				
Total Telecommunication sector		2	208,106	2,538,893				
Grand Total		11	14,552,834,076	13,250,904,068				

Non Iraqi Trading of Regular Market (Sell)

Company Names	Code	No.of trades	Traded Shares	Trading Volume				
Banks Sector								
Commercial Bank of Iraq	BCOI	1	14,548,695,642	13,239,313,034				
Total Bank sector		1	14,548,695,642	13,239,313,034				
		Industry Sector						
Baghdad Soft Drinks	IBSD	15	9,127,000	38,039,590				
Total Industry sector		15	9,127,000	38,039,590				
Grand Total		16	14,557,822,642	13,277,352,624				

Non Iraqi Trading of Second Market (sell)

Company Names	Code	No. of trades	Traded Volume	Traded Value
•				
Credit Bank Of Iraq	BROI	2	482,400	406,716
Total Bank sector		2	482,400	406,716
Grand Total		2	482,400	406,716

Iraq Stock Exchange



Wednesday 18/12/2024

OTC Platform Trading Bulletin

					_		
Company Name	Code	Code highest price	lowest	Average	No.of	Traded Volume	Traded Value
Company Name	Code		price	price	Trades	Traded Volume	Traucu Value
Banks Sector							
Al-Warka Bank	BWAI	0.300	0.270	0.280	14	45,792,770	12,671,386
Total Of Banks Sector					14	45,792,770	12,671,386
Total					14	45,792,770	12,671,386

Not Trading OTC Companies

0 1							
Company Name	Code	Previous Average price					
Banks Sector							
Al-Sanam Islamic Bank	BSAN						
	Money Service Secto	or					
Rabee Securities	FRSE	11.000					
Karmal Brokerage	FKSX	8.000					
Ishtar Gate for e-Paymant	FISH						

Iraq Stock Exchange Suspended Companies

Al-Rajih Islamic Bank (BRAJ)	19/09/2021	The trading suspended for not produce the Annual disclosure for 2020 at closing price (1.000) ID.
North Bank (BNOR)	31/10/2022	The trading suspended by ISC decision at closing price (0.070) ID.
Zain Al-Iraq Islamic Bank	11/08/2024	The trading suspended by ISC decision at closing price (0.340) ID. Because the bank under guardianship
Bain Al-Nahrain Financial Investment(VMES)	26/08/2024	The trading suspended by ISC decision at closing price (0.900) ID.
Al-Zawraa for Finanical Investment(VZAF)	26/08/2024	The trading suspended by ISC decision at closing price (0.180) ID.
Alkhair for financial Investment(VKHF)	26/08/2024	The trading suspended by ISC decision at closing price (0.220) ID.
Babylon Bank (BBAY)	25/09/2024	The trading suspended by ISC decision at closing price (0.060) ID.

Iraq Stock Exchang	e News of listed companies Wednesday 18/12/2024
Companies News	
United Bank (BUND)	General Assembly Meeting will be hold on Tuesday 31/12/2024 at the company building to discuss financial statement of 2022 and 2023, manage the deficit, cash dividends, discussion of increasing the company's capital from 300 billion dinars to 400 billion dinars in accordance to (55/First) of the Companies Law, electing 7 members to the Board of Directors. Trading will be suspend on Thursday 26/12/2024.
Iraqi Carton Manufacturies (IICM)	General Assembly Meeting will be hold on Sunday 5/1/2025 at the Oil Cultural Center to discuss financial statement of 2017, 2018, 2019, 2020, manage the deficit, electing 4 members to the Board of Directors. Trading will be suspend on Thursday 26/12/2024.
Al Anssari Islamic Bank (BANS)	General Assembly Meeting will be hold on Thursday 9/1/2025 at the company building to discuss financial statement of 2023, mamnge the deficit. Trading will be suspend on Monday 30/12/2024.
out of trading	
Ashour Hotel (HASH)	General Assembly Meeting will be hold on Tuesday 20/12/2024 at the Ramada Hotel/Erbil to discuss financial statement of 2023, manage the deficit, electing 5 members to the Board of Directors. Trading has been suspend on Tuesday 17/12/2024.
Iraqi Land Transport (SILT)	General Assembly Meeting will was held on Wednesday 6/3/2024 at the Trade Ministry VIP Hall to resign the current board of Administration and elect new 5 board of Administration. Trading has been suspend on Sunday 3/3/2024.
Erbil Bank (BERI)	General Assembly Meeting will was held on Friday 29/11/2024 at the Erbil Sheraton Hotel to discuss financial statement of 2023, electing 7 members to the Board of Directors. Trading has been suspend on Tuesday 26/11/2024.
Investment Bank of Iraq (BIIB)	General Assembly Meeting will was held on Saturday 7/12/2024 at the Erbil branch to discuss financial statement of 2023, cash dividends. Trading has been suspend on Tuesday 3/12/2024.
Kharkh Tour Amuzement City (SKTA)	General Assembly Meeting will be hold on Sunday 8/12/2024 at the Company building to discuss financial statement of 2023, discussion of increasing the company's capital from 300 billion dinars to 400 billion dinars in accordance to (55/Fourth) of the Companies Law, cash dividend. Trading has been suspend on Tuesday 3/12/2024.
Middle East for Production- Fish (AMEF)	General Assembly Meeting will be hold on Monday 9/12/2024 at the Babul neighborhood – Leather Industries Branch to discuss financial statement of 2024, manage the deficit . Trading has been suspend on Wednesday 4/12/2024 .
International Islamic Bank (BINT)	General Assembly Meeting will be hold on Sunday 15/12/2024 at the Company building to discuss financial statement of 2023, cash dividends. Trading has been suspend on Sunday 8/12/2024.
Modern chemical industries (IMCI)	General Assembly Meeting will be hold on Thursday 12/12/2024 at the Hall of the National Islamic Bank to discuss financial statement of 2023, manage the deficit. Trading has been suspend on Monday 9/12/2024.
Baghdad for Packing Materials (IBPM)	General Assembly Meeting will be hold on Monday 16/12/2024 at the company building to discuss financial statement of 2023, manage the deficit. Trading has been suspend on Wednesday 11/12/2024.
Baghdad -Iraq Transportation (SBPT)	General Assembly Meeting will be hold on Thursday 19/12/2024 at the company building to discuss financial statement of 2023, Discussion of increasing the company's capital from 1.3 billion dinars to 2 billion dinars in accordance to (55/Second) of the Companies Law. Trading has been suspend on Monday 16/12/2024.

Iraq Stock Exchange Wednesday 18/12/2024



Not Trading Bonds Bulletin

Bond type	Publish type	Code	last trading price	immortilize date
Banaa Bonds / million ID	First	CB10	1030000	12/10/2025
Banaa Bonds / million ID	second	CB20	964981	19/12/2025
Amara Bonds /500 thousand	First	CB25	_	10/09/2025
Amara Bonds /Million ID	First	CB30	984000	10/09/2027
Amara Bonds /500 thousand	Second	CB35	_	_
Amara Bonds /Million ID	Second	CB40	_	_
Amara Bonds /500 thousand	Third	CB45	_	_
Amara Bonds /Million ID	Third	CB50	_	_